

DISCLAIMER

By attending the meeting where this presentation is made, or by reading the presentation slides, you agree to the bound by the following limitations:

This presentation does not constitute or form part of and should not be construed as, an offer to sell or issue or the solicitation of an offer to buy or acquire securities of PJSC LSR Group ("hereinafter – the Company") or any of its subsidiaries in any jurisdiction or an inducement to enter into investment activity. No part of this presentation, nor the fact of its distribution, should form the basis of, or be relied on in connection with, any contract or commitment or investment decision whatsoever. The information in this document has been prepared by the Company solely for use at presentations. This document and its contents may not be distributed, published, reproduced (in whole or in part) by any medium or in any form.

No representation or warranty, express or implied, is made as to, and no reliance should be placed on, the fairness, accuracy, completeness or correctness of the information, or opinions contained herein. None of the Company nor any of its shareholders, directors, officers or employees nor any other person accepts any liability whatsoever for any loss howsoever arising from any use of this presentation or its contents or otherwise arising in connection therewith. The information set out herein may be subject to updating, completion, revision, verification and amendment and such information may change materially.

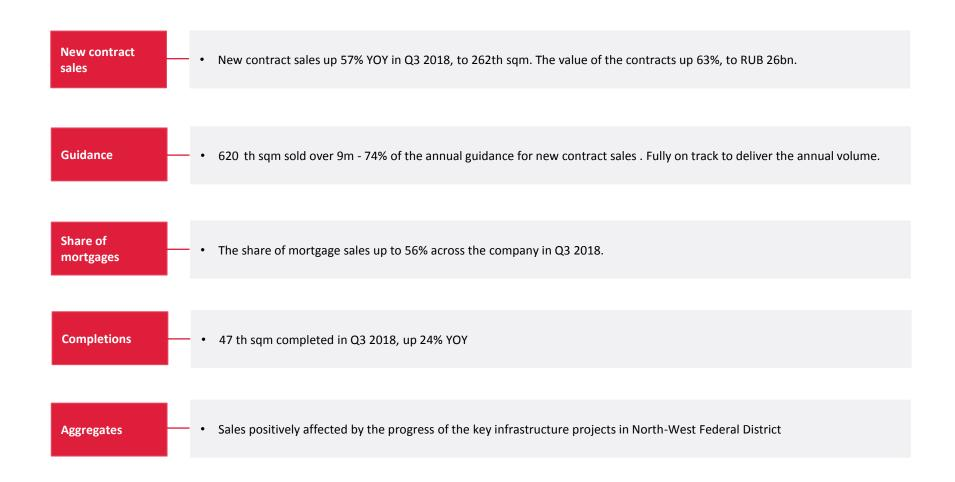
The information communicated in this document contains certain statements that are or may be forward looking. These statements typically contain the words «anticipate», «believe», «intend», «estimate», «expect», «will» and words of similar meaning. By their nature forward looking statements involve known and unknown risks, uncertainties and other factors which may cause our actual results, performance or achievements to be materially different from any future results, performance or achievements expressed or implied by such forward-looking statements. We assume no obligations to update amend or revise the forward-looking statements contained herein to reflect actual results, changes in assumptions or changes in factors affecting these statements. Investment in the Company will also involve certain risks. There maybe additional material risks that are currently not considered to be material or of which the Company and its advisors or representatives are unaware.

The forward-looking statements in this presentation are based upon various assumptions, many of which are based, in turn, upon further assumptions, including without limitation, management's examination of historical operating trends, data contained in our records and other data available from third parties. Although we believe that these assumptions were reasonable when made, these assumptions are inherently subject to significant uncertainties and contingencies which are difficult or impossible to predict and are beyond our control and we may not achieve or accomplish these expectations, beliefs or projections. In addition, important factors that, in our view, could cause actual results to differ materially from those discussed in the forward-looking statements include the achievement of the anticipated levels of revenues, profitability and growth, cost and synergy of our recent acquisitions and restructuring, the timely development and acceptance of new products, the impact of competition and competitive pricing, the ability to obtain necessary regulatory approvals and the ability to fund our future operations and capital needs through borrowing or otherwise, the ability to successfully implement any of our business strategies, the ability to integrate our business and to realize anticipated cost savings and operational benefits from such integration, our expectations about growth in demand for our products and services, the effects of inflation, interest rate and exchange rate fluctuations, and our success in identifying other risk to our business and managing the risk of the aforementioned factors, the condition of the economy and political stability in Russia and the other markets of operations and the impact of general business and global economic conditions. The foregoing assumptions and qualifications apply in particular (but are in no way limited to) slides 19 and 20 of this presentation, which present forward-looking data with respect to (i) the real estate business (including with respect to project

Under no circumstances shall this document constitute an offer to sell or a solicitation to buy securities in any jurisdiction, including the United States of America, and nothing in this document should be construed as a recommendation or advice to any person to purchase any securities.

The distribution of this presentation in some jurisdictions may be restricted by law and persons into whose possession this presentation comes should inform themselves about, and observe, any such restrictions.

3Q 2018 HIGHLIGHTS

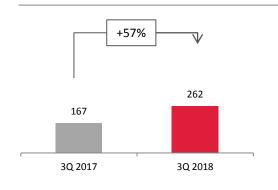


Source: company information

REAL ESTATE DEVELOPMENT

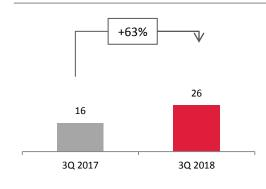
- In 3Q 2018 we entered into new contracts for the sale of 262th sqm (+57% YoY) with a total value of RUB 26bn (+63% YoY)
 - Average price per sqm was RUB 100th (+4% YoY)
 - 154 th sqm launched during the quarter
 - Completions amounted to 47 th sqm (+24%)
 - Share of mortgage contracts was 56% across the company

NEW CONTRACT SALES (TH. SQM)



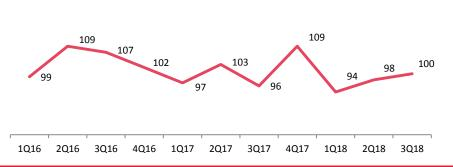
 In 3Q 2018, in all regions of our operations we entered into new contracts for the sale of 262 th sqm (+57% YOY)

NEW CONTRACT SALES (RUB BN)

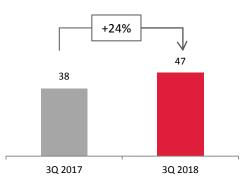


 The total value of the contracts for the sale of apartments and other premises in 3Q 2018 was ca. RUB 26bn (up 63% YOY)

AVERAGE PRICE (RUBk / SQM)



COMPLETIONS (TH. SQM)

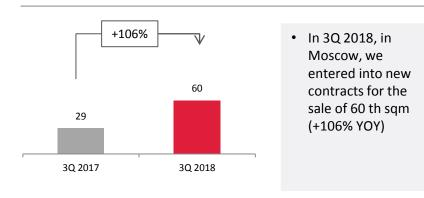


 In 3Q 2018, we completed 47 th sqm of net sellable area, in line with the construction schedule.

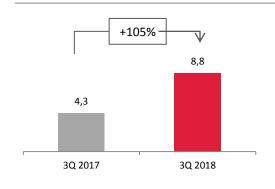
REAL ESTATE DEVELOPMENT: MOSCOW

- In 3Q 2018 we entered into new contracts for the sale of 60 th sqm (+106% YoY) with a total value of RUB 8.8 bn
 - o Average price per sqm was RUB 147 th
 - 29 th sqm launched during the quarter
 - Share of mortgage contracts was 50% in Moscow

NEW CONTRACT SALES (TH. SQM)

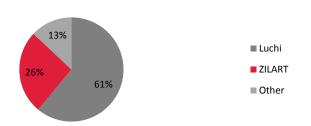


NEW CONTRACT SALES (RUB BN)



 The total value of the contracts for the sale of apartments and other premises in 3Q 2018 was ca. RUB 8.8bn

NEW CONTRACT SALES (% by volume)



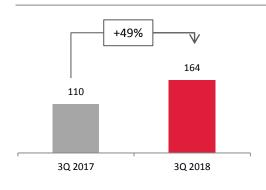
Source: company information

Note: HoH and QoQ calculations are based on the rounded numbers, YoY calculations are based on the full figures

REAL ESTATE DEVELOPMENT: ST. PETERSBURG

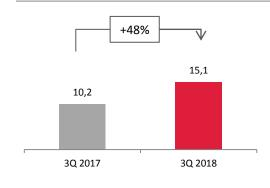
- In 3Q 2018 we entered into new contracts for the sale of 164 th sqm (+49% YoY) with a total value of RUB 15.1 bn (+48% YOY)
 - Average price per sqm was RUB 92 th (-1% YoY)
 - 79 th sqm launched during the quarter
 - Share of mortgage contracts was 57% in St. Petersburg

NEW CONTRACT SALES (TH. SQM)



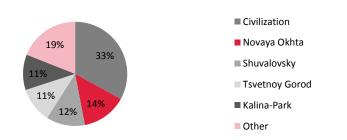
• In 3Q 2018, in St. Petersburg, we entered into new contracts for the sale of 164 th sqm (+49% YOY)

NEW CONTRACT SALES (RUB BN)



· The total value of the contracts for the sale of apartments and other premises in 3Q 2018 was ca. RUB 5.1bn (+48% YOY)

NEW CONTRACT SALES (% by volume)

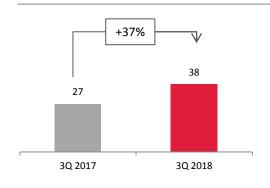


Note: HoH and QoQ calculations are based on the rounded numbers, YoY calculations are based on the full figures

REAL ESTATE DEVELOPMENT: YEKATERINBURG

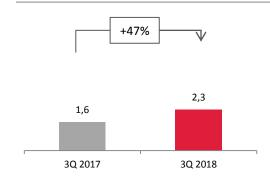
- In 3Q 2018 we entered into new contracts for the sale of 38 th sqm (+37% YoY) with a total value of RUB 2.3 bn (+47% YOY)
 - Average price per sqm was RUB 62 th (+7% YoY)
 - 46 th sqm launched during the quarter
 - Share of mortgage contracts was 58% in Yekaterinburg

NEW CONTRACT SALES (TH. SQM)



 In 3Q 2018, in Yekaterinburg, we entered into new contracts for the sale of 38 th sqm (+37% YOY)

NEW CONTRACT SALES (RUB BN)



 The total value of the contracts for the sale of apartments and other premises in 3Q 2018 was ca. RUB 2.3bn (+47% YOY)

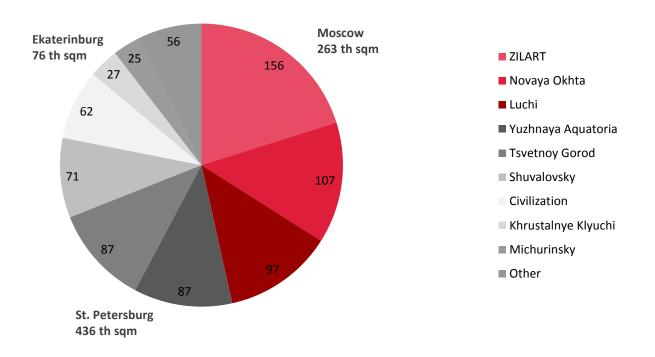
NEW CONTRACT SALES (% by volume)



Completions in 4Q 2018

- We expect more than 770 th sqm to be completed in 4Q 2018
- In St. Petersburg we plan to complete 436 th sqm in 4Q, including such projects as Novaya Okhta, Yuzhnaya Aquatoria, Tsvetnoy Gorod, Shuvalovsky, Civilization and Viva
- In Moscow we plan to complete 263 th sqm, including 156 th sqm in ZILART, 97 th sqm in Luchi and 10 th sqm in Nakhabino Yasnoe
- In Ekaterinburg we plan to complete 76 th sqm with major projects being Khrustalnye Klyuchi 27 th sqm and Michurinskiy 25 th sqm

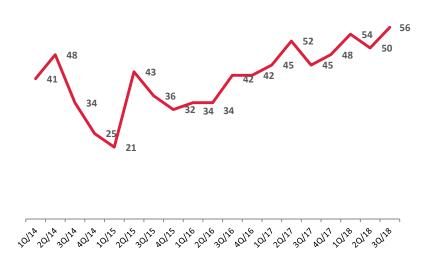
KEY COMPLETIONS IN 4Q 2018, TH SQ M



Mortgage Lending

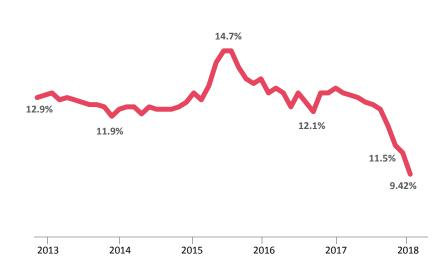
- 911.3 th mortgage loans were issued over 8M 2018 in Russia with total value of more than 1.8 tn rubles
- The average mortgage rate was 9.42% in Aug 2018
- The Bank of Russia raised the key rate by 0.25 pp to 7.50% p.a.
- The share of mortgage contracts is at 56% in Q3 2018 across the Company

LSR MORTGAGE SALES BY NUMBER OF CONTRACTS



Source: Company

AVERAGE MORTGAGE RATES IN RUSSIA



Source: AIZhK

BUILDING MATERIALS

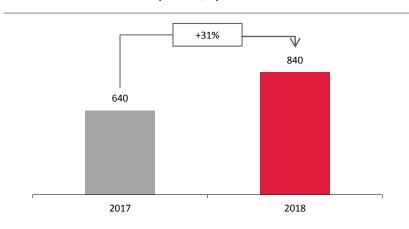
Sales by product	3Q 2017	3Q 2018	Change, %
Crushed granite, th cbm	1,892	2,236	18%
Sand, th cbm	2,128	3,250	53%
Ready-mix concrete, th cbm	302	323	7%
Bricks, mn units	89	91	2%
Aerated concrete, th cbm	492	479	(3%)

Source: company information

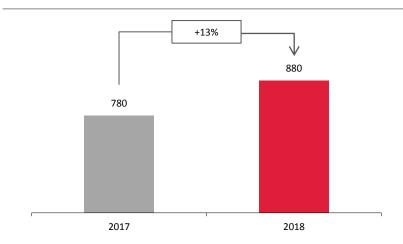


OPERATING GUIDANCE 2018: REAL ESTATE

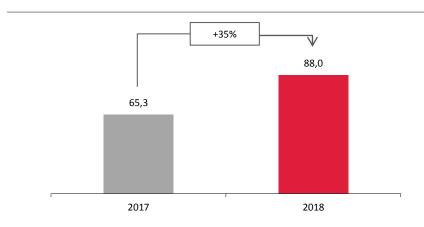
NEW CONTRACT SALES (TH. SQM)



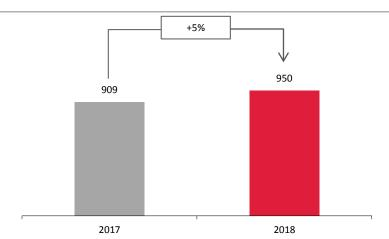
NEW LAUNCHES (TH. SQM)



NEW CONTRACT SALES (RUB BN)



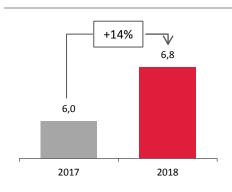
COMPLETIONS (TH. SQM)



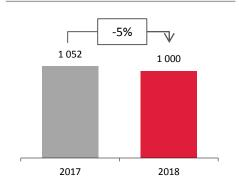
Source: company information 12

OPERATING GUIDANCE 2018: BUILDING MATERIALS

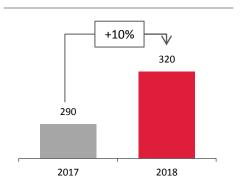
CRUSHED GRANITE (mn m³)



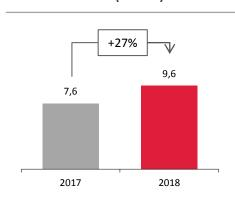
READY-MIX CONCRETE (th. m³)



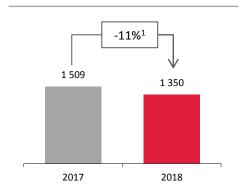
BRICKS (mn units)



SAND (mn m³)



AERATED CONCRETE (th. m³)



13

Contacts



For more information please contact:

Igor Tsoy

Director of Investor Relations

Mob.: +7 (925) 086-26-55

Tel.: +7 (495)537-80-08 (ext. 45882)

E-mail: Tsoi.IO@lsrgroup.ru

You can watch the construction progress of all our projects in a free mobile app:



